
Classroom Expectations

Be in your assigned seat and working on the assigned bell work within 23 seconds after the tardy bell rings.



Bell Ringer SAMPLE

Name 2 things you like about history
Name 2 things you hate.



To NOT lose your points, within 23 seconds after the bell you should:

- •Be SITTING in your assigned seat
- ·Silent
- •Have your bell ringer sheet OUT
- •Be COMPLETING your bell ringer

Bellringer Sheet

To NOT lose your points, within 23 seconds after the bell you should:

- •Be SITTING in your assigned seat
- ·Silent
- •Have your bellringer sheet OUT
- •Be COMPLETING your bellringer

Da	te	Stud	Bellringo dent Response	Points
				/5
				/5
				/5
				/5
				/5
Date	Violation	Deduction		

Bring ALL books and materials to class <u>and</u> take them with you when you leave.

MY FACE AFTER I GIVE INSTRUCTIONS



AND SUMEUNI ASKS WHAT TO DO... Follow directions the first time they are given.

Treat each person in this room with respect and dignity.

Follow <u>all</u> procedures and policies as outlined in the Rich East Student Planner Handbook.

Not Following Guidelines will result in:

- 1st
 - Warning and documentation
- 2nd
 - Teacher/Student Conference, Parental Contact,
- 3rd
 - Disciplinary Referral

Other Classroom Procedures

Entering the room

• Please enter quietly (Leave the drama at the door)

• Have a seat

Take out your materials

Start your bellringer

Bellringers

You will lose your points for the day if you violate bellringer procedure

• You will GAIN points for participating in the bellringer activity

Bellringer BONUS

If you have no bellringer violations for two consecutive weeks,

you will receive a homework pass that you can use on any one night homework assignment.

(cannot be used on projects, quizzes, tests)

What is Tardy?????

You must be INSIDE the door when the bell rings



When you are tardy....

- •Get a Tardy Pass
- Politely knock on the door
- •Hand one of us your pass
- •Quietly sit down and pay attention to what is going on

Getting your attention

We will:

- Stand in front of the class
- •Raise a hand
- •Wait for everyone to be quiet
- Begin speaking



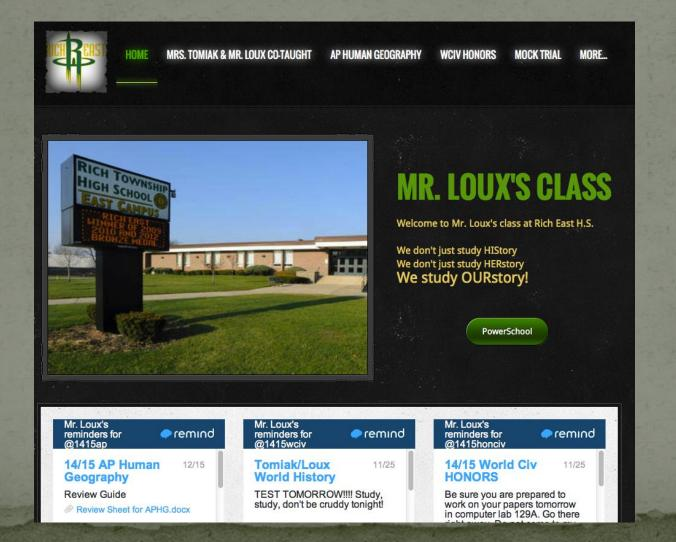




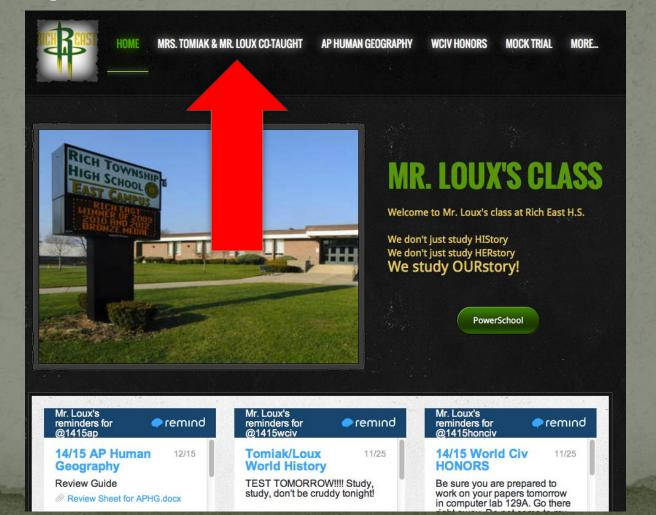
NO, WE STOPPED CLASS TO MOURN YOUR ABSENCE

After an absence

Go to mrloux.weebly.com



Click on your class



Check what you missed



CLASSROOM SCHEDULE

12/19/14 Friday

-Final 5x

12/18/14 Thursday

-Final - 4x

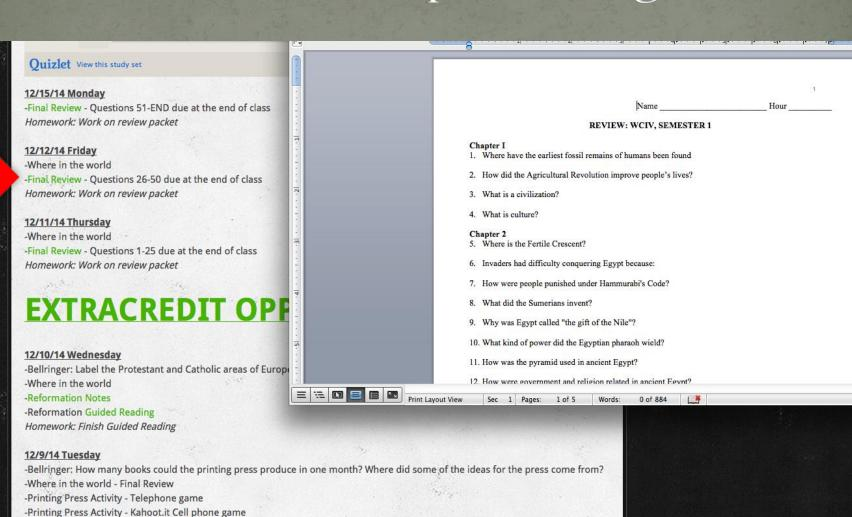
12/17/14 Wednesday

-Final - 1st hour

12/16/14 Tuesday

Vahaat it ravious gama

Click on links and print assignments



Homework



THAT FACE YOU MAKE

WHEN YOU REALIZE YOU HAD HOMEWORK

Pink Slip!!!

This is for students who <u>do not</u> have the assigned homework

•Fill it out

Sign and date it

Turn it in as your homework

ame:	
lass relivu	
	Pink Slip
Completing	g your homework is your responsibility as a student.
Missing Assignm	ent:
do not have my	homework today because:
I did t	the assigned homework but did not bring it to class.
I did t	the assigned homework but did not bring it to class. se not to do my homework. sof to do my homework.
I did t	the assigned homework but did not bring it to class. se not to do my homework. sof to do my homework.
I did t I chos I for	the assigned homework but did not bring it to class. se not to do my homework.
I did t I chos I for I did t Other	the assigned homework but did not bring it to class. se not to do my homework. got to do my homework. not have the appropriate materials at home.

Signature:_

Classroom Discussions

- PLEASE participate, you will get E.C.
- We <u>want</u> to hear what you have to say
- Make all questions and comments <u>relevant</u> to the current discussion
- If your question is off the topic, write it down and ask later.

2 For Pencil/Pen Needs

• If you need to sharpen your pencil hold up two fingers



3 To Pee

• If you need to go to the bathroom hold up 3 fingers





4 to Blow

• If you need to blow your nose, throw away trash, fart in the hallway, etc. hold up four fingers




Moving around the room

You must ask permission

- Do not ask during a discussion
- Do not get up from your seat during instruction (Stay in your work area)

Passes....

- Do NOT ask during instruction
- You will NOT go anywhere without YOUR OWN planner!!!



CLASS DISMISSAL




Class Dismissal

- •The Bell does not dismiss you.
- •We dismiss you.
- Do not start packing up prior to the bell
- •Stay seated until we finish and officially dismisses you with:

"Have a nice day"

hiSTARy Student of the Month





The hiSTARy Student will receive a bag of Starburst fruit chews

AND

Take a picture for the hiSTARy Student of the Month section on our class website

Class GPA Race

 Each class will compete to earn a party at the end of the quarter.

Whatever class has the highest GPA will win!

If you are not willing to learn,
No one can help you!
If you are determined to learn,
No one can stop you!

